







AWNING ONSIGHT BY OTHERS





**4A ELEVATION** 

M26 ELEVATION

VERTICAL BOARD AND BATTEN



X8 DORMER







D11 20' EYEBROW DORMER



D23 ELEVATION W/ OPTIONAL SHAKE SIDING (PORCH ONSITE BY OTHERS)



D24 ELEVATION 10'DROP EAVE DORMER W/ 6" BUMP OUT (PORCH ONSITE BY OTHERS)





DOUBLE DORMER W/ 10' FAUX BUMP OUT "D3"



M26 ELEVATION (20' DORMER KIT IS SHIPPED LOOSE FOR ONSITE BUILD) W/ OPTIONAL VERTICAL BOARD, BATTEN & CORBELS







HALF PORCH

## Exterior DOORS



6 PANEL RESIDENTIAL DOOR




CRAFTSMAN FRONT DOOR




9 LITE RESIDENTIAL DOOR









30" X 36" WINDOW

36" X 73" TRANSOM WINDOWS



24"X 48" W/ OPTIONAL PLANTATION SHUTTERS



14" x 40" WINDOW



8" X 30" TRANSOM WINDOW




36" X 66" FIXED PICTURE WINDOW

16" X 60" TRANSOM WINDOW




NTERIORS



012 ISLAND W/ LEGS

Shown w/optional drawers over doors

DRAWERS OVER DOORS



FRONT

BACK



085 ISLAND

#### Welcome to the Islands



012 ISLAND



081 KITCHEN ISLAND



BLACK CABINET DOOR HANDLES



95" HUTCH W/ 42" OVERHEADS

## Plenty of Pots & Pans



LARGE BUTLER PANTRY



POT & PAN DRAWERS









SHIP LAP ACCENT



#### Always Entertaining



152 ENTERTAINMENT CENTER W/ BARN DOORS

089 ENTERTAINMENT WALL





WOOD BEAMS



FLOOR TO CEILING FIREPLACE WITH MONARCH PANEL

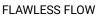


THE HUB OF THE HOME

### **Beauty Meets Functionality**



THOUGHTFUL DESIGN









36" VANITY W/ BANK OF DRAWERS



TRI VIEW MEDICINE CABINET



006 LINEN CABINET

#### Vanity Fair



LINEN OVER COMMODE



097 FLOATING CABINET



SINGLE VIEW MEDICINE CABINET

080 FURNITURE STYLE VANITY









3 PANEL INTERIOR DOORS



BI FOLD METAL DOORS



LEVER HANDLE

# Extraordinary STORAGE



036 BENCH



075 CLOSET ORGANIZER & SHIRT & SKIRT







074 HALF STACK LINEN CABINET

008 PANTRY CABINET



066 LARGE UTILITY SINK



48" CUBBIES

WASHER/DRYER OVERHEAD CABINETS



034 HALL TREE





L-SHAPED UTILITY SINK



#### Everything including the Kitchen Sink



METAL KITCHEN FAUCET



STAINLESS STEEL FARM SINK

STAINLESS STEEL FARM SINK W/ ACCESSORIES

and a Hood

EURO RANGE HOOD

#### Backsplash

**CERAMIC TILE** FROM RANGE HOOD TO CEILING, FULL WALL **UNDER CABINETS CERAMIC TILE** 



2 ROWS OF SUBWAY TILE





#### RADIANT SPA

- · Agile Panel Shower W/ 2 Sided Glass Shower Tower NOTE: Agile Panel and other colors may have changed
- 8" Corner Shelf
- Free Standing Tub & Tub Faucet
- 98" Vanity W/ Lav Tower
- 2 Square Lav Bowls W/ Single Lever Euro Faucets 2 2-Arm Bath Vanity Lights
- Framed Mirror
- Three 24X48 Windows W/ Plantation Shutters
- Built-In Cabinets
- · Cantilever Bump Out
- Uk2 6" Handles







#### Mirror Mirror...



LED MIRRORS





3 SIDED AGILE SHOWER W/ SLIDING BARN DOOR




STAND ALONE TUB



STANDARD SHOWER B/SHOWER W/ SLIDING BARN DOOR



SERENITY SHOWER WITH STANDARD FULL WALL



2-SIDED AGILE SHOWER



2-SIDED CERAMIC SHOWER



FRAMED MIRRORS

METAL LAV FAUCETS



### Room for Two







EURO FAUCET



UNDER CABINET LIGHTING W/ OPT BOTTOM TRIM



**EXTERIOR LANTERN** 

#### Light em Up



SEEDED GLASS STEM LIGHT



ARCTIC FLURRY GLASS STEM LIGHT



**CEILING FAN** 



BLACK (ARCTIC FLURRY) STEM LIGHT



2 ARM VANITY LIGHT



DUAL USB

# //pgraded/ APPLIANCES



21CF STAINLESS STEEL SXS REFRIGERATOR



25CF STAINLESS STEEL FRENCH DOOR REFRIGERATOR





21CF SXS BLACK REFRIGERATOR



21CF O/U BLACK REFRIGERATOR



18CF STANDARD REFRIGERATOR

#### What's Cookin'?

BLACK STANDARD ELECTRIC RANGE



BLACK SELF CLEAN SMOOTH TOP ELECTRIC RANGE



BLACK SELF CLEAN GAS RANGE



BLACK STANDARD CLEAN GAS RANGE



STAINLESS STEEL SELF CLEAN GAS RANGE



STAINLESS STEEL SMOOTH TOP ELECTRIC RANGE



BLACK STAINLESS STEEL SMOOTH TOP ELECTRIC RANGE



BLACK STAINLESS STEEL SELF CLEAN GAS RANGE





STAINLESS STEEL OVER THE RANGE MICROWAVE (AVAILABLE AS BUILT IN)



BLACK STAINLESS STEEL OVER THE RANGE MICROWAVE (AVAILABLE AS BUILT IN)



BLACK OVER THE RANGE MICROWAVE



STAINLESS STEEL BUILT IN WALL OVEN (ELECTRIC ONLY)



**BLACK GAS COOKTOP** 



**BEVERAGE COOLER** 



BLACK ELECTRIC COOKTOP



BLACK DISHWASHER



STAINLESS STEEL DISHWASHER



**BLACK STAINLESS STEEL DISHWASHER** 

#### Wash & Dry



WHITE WASHER



WHITE ELECTRIC DRYER

1/3 HP CONTINUOUS FEED GARBAGE DISPOSAL







#### A Smarter Way to Build ®



308 Sheridan Drive • PO Box 95 • Topeka, IN 46571 www.championhomes.com









Due to continuous product development and improvement, specifications and materials are subject to change without notice or obligation. Exterior images may be artist renderings and are not intended to be an accurate representation of the home. Renderings and photos may be shown with optional features or third party additions.